
acoufelt



Vista, Desert Wall Tiles

Premier Collection

Evenly arranged cubes of the Vista, Desert Wall Tiles design mimic a calming, open expanse of land while ensuring superior sound management. Choose a single Premier color option or mix two complementary colors for the cubes and the backing. Modern, modular, and easy to install, Vista can change your outlook about working or meeting in a crowded space.

Specifications

Surface	Wall			
Material	FilaSorb [™] po	FilaSorb™ polyester felt		
Thickness	1/2", 12mm	1/2", 12mm (±10%)		
Weight	0.49 lb./ft²(:	0.49 lb./ft ² (±10%)		
Standard Sizes	Depth 3, 6" D	Backer Panels 24" W x 24" L 24" W x 48" L 24" W x 96" L		



Vista, Desert Wall Tile in White and Almond

Technical

NRC Rating	Pending product testing
Fire Test	ASTM E84, Class A Flame spread index: 15 Smoke developed index: 200
Water Sorption	ASTM C1104-2019 (A Modified) Water sorbed by weight: 0.20% (based on a 12mm thick panel)
Colorfastness	ISO 105-B02, 6-7

Details

Lead Time	3 – 6 weeks
Origin	Manufactured and assembled in the US
<u>Warranty</u>	Product: 20 years* Colorfastness: 20 years*

^{*} Conditions apply

Environmental

Recycled Content	Minimum 60%	
Energy	Generated using 40% solar energy	
Indoor Air Quality	VOC less than/equal to 0.5mg/m3	
Recyclable	100%*	
Certifications	Declare Certification - LBC Red List Free (third-party verified) SCS Global Indoor Advantage Gold	

 $[\]hbox{* \it PET is recyclable through participating partners.}$





Colorways

PREMIER



Order samples at acoufelt.com/colorways


How to Specify

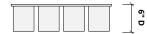
1. Choose Cube Depth

2. Choose Tile Size

3. Choose Colorway

Tiles are available in two cube depths.



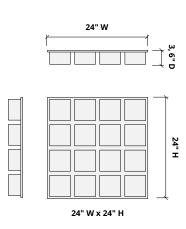


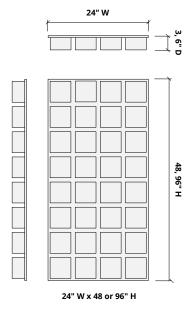
1. Choose Cube Depth

2. Choose Tile Size

3. Choose Colorway

Tiles are available in three backer panel heights: 24, 48, and 96" H. All available in both 3" and 6" D.





1. Choose Cube Depth

2. Choose Tile Size

3. Choose Colorway

Select one colorway for your cubes and one colorway for your backer panel, or one colorway for both. See colorway choices on page 3.

