
acoufelt



TrussCeiling Baffles

wool delivers natural sound absorption and extensive configurability.
Choose from neutrals or saturated colors and a variety of sizes to
individualize your space in an eco-friendly, renewable way.

Specifications

Surface	Ceiling		
Material	100% wool		
Thickness	1/2", 12mm (±10%) 3mm Naturals + 9mm Essentials		
Weight	0.49 lb./ft²(±10%)		
Standard Sizes	Height: 6" up to 12" H (2" increments) Depth: 2" up to 4" D (1" increments) Length: 24" up to 108" L (6" increments), 110" L See page 4 for more details. Custom sizes available		



Truss Ceiling Baffles in Thicket

Technical

NRC Rating	Testing is pending		
Fire Test	ASTM E84, Class 1 Flame spread index: 7 Smoke developed index: 160		
Colorfastness	ISO 105-B02, 4		
Certifications	100% Mulesing-free pure wool		

Details

Lead Time	3 – 6 weeks	
Origin	Manufactured and assembled in the US	
<u>Warranty</u>	Product: 10 years*	

^{*} Conditions apply

Environmental

Indoor Air Quality	VOC less than/equal to 0.5mg/m3
Recyclable	100%*
Certifications	Oeko-Tex [©] Standard 100 Certified Product Class II (100% Wool Design Felt)

 $^{{\}bf *Wool\ is\ recyclable\ through\ participating\ partners}.$

Colorways

NATURALS



Sizes

Standard Sizes Height: 6" up to 12" H (1" increments)


Depth: 2" up to 4" D (1" increments)

Length: 24" up to 108" L (6" increments), 110" L

Custom sizes available

Thickness 1/2", 12mm (±10%)

3mm Naturals + 9mm Essentials



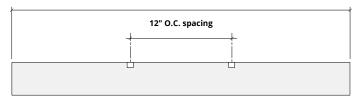
		6"H	7"H	8"H	9"H	10"H	11"H	12"H
2"[)							
3"[)							
4"[)							

Standard sizes


Hardware Spacing

24, 30" L	12" on center spacing
36, 42, 48, 54" L	24" on center spacing
60, 66, 72, 78, 84, 90" L	48" on center spacing
96, 102, 108, 110" L	60" on center spacing


24, 30" L




60, 66, 72, 78, 84, 90" L



36, 42, 48, 54" L

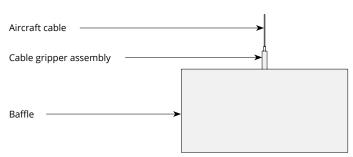


96, 102, 108, 110" L



Mounting Methods

Cable



Cable to deck

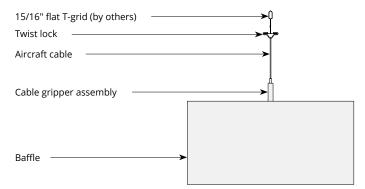
2-piece cable coupler with
1/4"-20 female thread

Aircraft cable

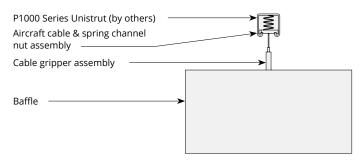
Cable gripper

Baffle

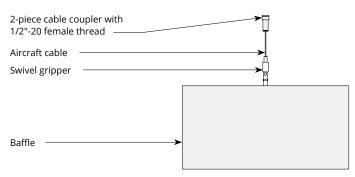
Cable to T-grid



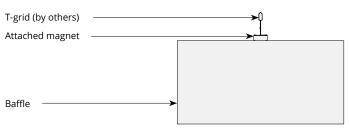
Cable to Unistrut



Swivel cable to deck

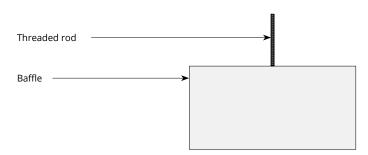


Magnet to T-grid

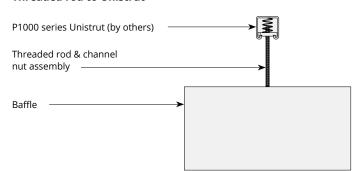


Mounting Methods cont'd.

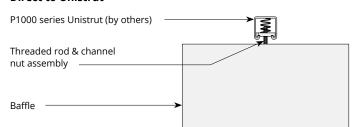
Threaded rod



Threaded rod to Unistrut



Direct to Unistrut



Twist lock to T-grid

